# DOI: <u>10.22620/agrisci.2024.43.010</u> CONTENT OF HEAVY METALS, MACRO- AND MICROELEMENTS IN APPLE FRUITS

Violina R. Angelova\*, Sava G. Tabakov, Anton I. Yordanov, Dimitar D. Dimitrov

Agricultural University – Plovdiv, Bulgaria \*Corresponding author: violina@au-plovdiv.bg

#### Abstract

The research evaluated the content of heavy metals, micro, and macronutrients in fruits of eight apple varieties - Red Del. Superchief, Fujion pbr, Enterprise, Pinova, Orion, Red Del. Mestar, Gemini and Crimson crisp, grown in orchard near Brestnik village, situated at 3.5 km distance from the potential source of pollution (the Holding KCM 2000) near Plovdiv, Bulgaria. Significant varietal differences in the composition of the apple fruit were observed. The highest content of Pb, Cd, Zn, Cu, Fe, Mn, P, Mg and K were found in the variety Red Del. Superchief. Variety Pinova contained Ca and Hg, the variety Orion - Cr and Ni, and the variety Gemini - B, Na and As. However, the content of Cd, Zn, As, Cr and Ni in the fruit of all tested varieties was below the maximum permissible level. The Pb content in the apples of the varieties Enterprise, Pinova and Red Del. Mestar was low and did not exceed the maximum permissible level for heavy metals in food, thus these apple varieties can be included in the daily human diet without any restrictions.

Keywords: apples, cultivars, nutrients, toxic elements, fruits

### **INTRODUCTION**

Apple (*Malus domestica*) in one of the most consumed fruits worldwide due to its organoleptic characteristics (aroma and taste) and high nutritional value. Apples contain sugars, dietary fiber, pectin, vitamins (C and A), organic acids and various biologically active compounds (Wu et al., 2007). Chemical composition and nutritional value of apples depend primarily on the variety, soil and climatic conditions, growing technology and postharvest storage (Cadar et al., 2014). The chemical composition of apples affects their quality and human health.

Heavy metals are among the most hazardous substances present in the environment because their presence in soils results in the contamination of plants and, consequently, food. Consumption of contaminated food (fruits and vegetables) is the primary cause of toxic metals transfer into the human body (Rai et al., 2019). Cadmium (Cd), lead (Pb), and mercury (Hg) are among the most toxic heavy metals causing severe health problems in humans (Tchounwou et al., 2012).

In recent years, the number of studies related to research on the safety of food and food products contaminated with pesticides, heavy metals or toxins has increased significantly (Arnold & Gramza-Michalowska, 2023). Plants grown in contaminated areas have a higher concentration of heavy metals than those grown in an uncontaminated environment (Imeri et al., 2019). The uptake and accumulation of heavy metals in plants depends on a number of factors such as soil pH, concentration of heavy metals contamination, in the soil. aerosol agrometeorological conditions, distance from the source of contamination, exposure time (Kabata-Pendias, 2010). However, in the literature the information about the influence of cultivar on the production of orchard species in areas with industrial pollution is scarce.

The objective of this study was to determine the content of heavy metals, macro-

and microelements in fruits of eight apple varieties (*Malus domestica*) cultivated on contaminated with heavy metals soil.

### **MATERIALS AND METHODS**

The study was carried out in a nursery orchard of the Experimental field of the Agricultural University, Plovdiv, located in the village of Brestnik, 3.5 km away from the source of heavy metal contamination (the Holding KCM 2000, Plovdiv). The soil was characterized by a low alkaline reaction (pH 7.6), an average organic carbon content (2.24%)and an average content of nitrogen - 0.22% N, phosphorus - 387.3 mg.kg<sup>-1</sup>, and potassium -6780 mg.kg<sup>-1</sup>. Lead content in soil reached 83.1 mg.kg<sup>-1</sup>, Cd - 4.0 mg.kg<sup>-1</sup>, Zn - 215.3 mg.kg<sup>-1</sup>, Cr -107.2 mg/kg<sup>-1</sup>, Ni -112.9 mg.kg<sup>-1</sup>, Hg - 0.5 mg.kg<sup>-1</sup>, Cu - 71.3 mg.kg<sup>-1</sup>, Fe - 29581.9 mg.kg<sup>-</sup> <sup>1</sup>, Mn - 884.2 mg.kg<sup>-1</sup>, Ca - 18065 mg.kg<sup>-1</sup>, Mg - 10040.1 mg.kg<sup>-1</sup>. Among the analyzed heavy metals, only the content of Cd  $(4.0 \text{ mg.kg}^{-1})$ exceeded the maximum permissible level of 3.0 mg.kg<sup>-1</sup>(Angelova et al., 2020).

The apple trees were planted in 2020 in a 4x2 m scheme or at a density of 125 trees per acre with a retaining structure and drip irrigation. New, for the country, were varieties Gemini, Red Del. Superchief, Orion, Enterprise, Pinova, Crimson crips, Fujion prb, which are resistant to economically important diseases. Trees from the variety Red Del. Mestar were used as a control. The varietal rootstock in all cultivars was MM106.

Fruits from the studied cultivars were taken for analysis at different time. For early cultivars such as Gemini, Red Del. Superchief, Red Del. Mestar fruits were collected in mid-August and early September. For mid-early cultivars such as Orion, Enterprise and Pinova the fruits were collected in mid and late September. For late cultivars – Fujion prb and Crimson crips – fruits were collected in mid-October. The fruits were analyzed in their fresh condition for the content of macroelements, microelements, and heavy metals using the method of microwave mineralization. The quantitative measures were carried out by ICP method (Jobin Yvon Emission - JY 38 S, France). Digestion and analytical efficiency of ICP was validated using a standard reference material of apple leaves (SRM 1515, National Institute of Standards and Technology, NIST). SPSS was used for data statistical processing.

### **RESULTS AND DISCUSSION**

The content of macroelements. microelements and heavy metals in the fruits of the eight apple cultivars is presented in Fig. 1. Additional information such as minimum, maximum and average values are presented in Table 1. The results showed that in the apple fruits the macroelements K, P, Mg, Na, Ca predominated, and were followed by B, Fe, Zn, Mn and Cu content. The apple fruits also contained traces of the toxic metals such as Pb, Cd, Hg, As, Ni and Cr. The content of toxic metals in most foods was regulated by Commission Regulation (EC) No 1881/2006, which was repealed by Commission Regulation (EC) No 2023/915. According to the Regulation, the concentration of Pb and Cd in fruit is limited to 0.10 and 0.02 mg.kg<sup>-1</sup> fresh weight, respectively (European Commission, 2023).

The average content of Pb in apple fruit varies from 0.057 mg.kg<sup>-1</sup> in the Pinova variety to 0.210 mg.kg<sup>-1</sup> in the Red Del. Superchief variety (average content 0.116 mg.kg<sup>-1</sup>). The Pb levels in the fruit of the apple cultivars Red Del. Superchief, Fujion pbr, Orion, Gemini and Crimson exceeded crisp the maximum permissible level (0.1 mg.kg<sup>-1</sup>) (European Commission, 2023). The content of Pb in apples of the varieties Enterprise, Pinova and Red Del. Mestar was low and did not exceed the maximum permissible level for heavy metals in food, thus these apple varieties can be included in the daily diet without any restrictions.

A higher content of heavy metals was usually determined in apples from orchards located near industrial plants. (Bednarek et al., 2007). High levels of Pb were also found in apples in Romania (0.413-1.149 mg.kg<sup>-1</sup>) (Prundeanu et al., 2020). Zhen (2008) reported that apple fruits planted near highways were contaminated with Pb and Cd – 0.082 and 0.010 mg/kg, respectively).

The average Cd content in the apple fruits reached up to 0.002 mg.kg<sup>-1</sup>. In the variety Gemini, Cd was below the detection limit of the method. The Cd content in the apple fruit of all tested varieties was below the maximum permissible level (0.02 mg.kg<sup>-1</sup>) (European Commission, 2023).

According to Kabata-Pendias (2010), the Cd content in apples was relatively low and ranged from 0.003 to 0.03 mg.kg<sup>-1</sup>. Analysis of Cd content in apples from Poland (0.002-0.0057 mg.kg<sup>-1</sup>) (Campeanu et al., 2009; Bednarek et al., 2007) and Portugal (0.0143 mg.kg<sup>-1</sup>) (Waheed et al., 2004) was also low. Values of Cd content ranging from 0.025 to 0.127 mg.kg<sup>-1</sup> was detected in apples from Romania (Prundeanu et al., 2020) and up to 0.16 mg.kg<sup>-1</sup> in Turkey (Hamurcu et al., 2010).

In the current study, the average Hg content of the fruit was low -  $1.720 \ \mu g.kg^{-1}$ . Similar results were obtained for apples in Poland (Bednarek et al., 2007).

The average Ni content in apple fruits reached up to 0.042 mg.kg<sup>-1</sup>. Higher values were found in the cultivar Orion (0.188 mg.kg<sup>-1</sup>), the values were significantly lower than the maximum permissible for fruit (0.5 mg.kg<sup>-1</sup>) (Regulation №31 of 29 July 2004). According to Kabata-Pendias (2010), the Ni content in apples is low (0.003-0.08 mg.kg<sup>-1</sup>). Higher values were found in Poland (0.182 mg.kg<sup>-1</sup>) (Campeanu et al., 2009), Romania (0.054-0.257 mg.kg<sup>-1</sup>) (Prundeanu et al., 2020), Serbia (0.444 mg.kg<sup>-1</sup>) (Mitic et al., 2007) and Pakistan (1.0-8.9 mg.kg<sup>-1</sup>) (Zahoor et al., 2003).

The average Cr content in apple fruit reaches 0.032 mg.kg<sup>-1</sup>. Higher values were

found in the variety Orion (0.057 mg.kg<sup>-1</sup>), with values significantly lower than the maximum permissible for fruit (0.1 mg.kg<sup>-1</sup>). The Cr content of apple fruit is known to be low (0.013 mg.kg<sup>-1</sup>) (Kabata-Pendias, 2010). In Romania, values in the range of 0.05-0.101 mg.kg<sup>-1</sup> (Prundeanu et al., 2020), 0.24 mg.kg<sup>-1</sup> in Turkey (Hamurcu et al. 2010), and 1.48-6.43 mg.kg<sup>-1</sup> in Pakistan (Zahoor et al., 2003) have been reported.

The As content of apple fruit ranges from 0.021 to 0.057 mg.kg<sup>-1</sup> (average 0.040 mg.kg<sup>-1</sup>) and is lower than the tolerance level for fruit (0.5 mg.kg<sup>-1</sup>) (Regulation №31 of 29 July 2004).

The trace element content of apple fruit decreases in the following order: B> Fe> Zn> Mn> Cu (Table 1).

The average content of Zn in fruits reached 0.673 mg.kg<sup>-1</sup>, values significantly lower than the permissible level for fruits (10 mg.kg<sup>-1</sup>) (Commission Regulation (EC) No 2023/915). The order of Zn accumulation was Red Del. Superchief > Orion > Crimson crisp > Fujion pbr > Enterprise > Red Delicious > Pinova. Studies have shown that Zn content in apples can vary considerably - 0.271 mg.kg<sup>-1</sup> in Portugal (Waheed et al., 2004), 0.181-0.453 mg.kg<sup>-1</sup> in Poland (Campeanu et al., 2009), 0.4 mg.kg<sup>-1</sup> in USDA National Nutrient Database (USDA, 2009), 0.909-4.458 mg.kg<sup>-1</sup> in Romania (Prundeanu et al. 2020) and 1.185 mg.kg<sup>-1</sup> in Hungary (Hegedus et al., 2008).

The Cu content of the fruits ranged from 0.338 mg.kg<sup>-1</sup> in the variety Orion to 0.972 mg.kg<sup>-1</sup> in the variety Red Del. The values estimated in Superchief variety (average 0.548 mg.kg<sup>-1</sup>) were significantly lower than the permissible level for fruit (5.0 mg.kg<sup>-1</sup>) (Regulation №31 of 29 July 2004).

Similar values were found in apples from Poland - 0.414 mg.kg<sup>-1</sup> (Krejpcio et al., 2005), Romania - 0.409 mg.kg<sup>-1</sup> (Prundeanu et al., 2020), Serbia - 0.869 mg.kg<sup>-1</sup> (Mitic et al., 2013) and Hungary -1.1 mg.kg<sup>-1</sup> (Hegedus et al., 2008).

ment and microelements (mg.kg <sup>-1</sup> ) in apple fruit		
Min	Max	Average
$x \pm sd$	x±sd	x±sd
$0.057{\pm}0.01$	$0.210\pm0.14$	0.119±0.11
nd	$0.004 \pm 0.001$	$0.002 \pm 0.001$
$0.569 \pm 0.052$	$0.944 \pm 0.103$	$0.673 \pm 0.094$
$0.338 \pm 0.050$	$0.972 \pm 0.151$	$0.548 {\pm} 0.106$
$1.604 \pm 0.152$	4.954±0.286	$2.669 \pm 0.206$
$0.353 {\pm} 0.082$	$0.694 \pm 0.156$	$0.516 \pm 0.105$
124.9±6.8	226.5±10.1	162.4±8.4
36.2±1.2	64.0±2.1	47.6±1,6
57.2±1.4	110.3±2.8	72.3±1.6
$780.9 \pm 8.7$	1156.3±10.4	$1017.5 \pm 10.1$
39.9±1.0	88.1±2.4	57.1±1.4
$1.624 \pm 0.182$	4.923±0.309	2.749±0.245
nd	$0.057 \pm 0.014$	$0.012 \pm 0.015$
$0.002{\pm}0.001$	$0.188 \pm 0.028$	$0.042 \pm 0.013$
$0.021 \pm 0.010$	0.057±0.015	$0.040 \pm 0.012$
$0.910 \pm 0.102$	2.514±0.196	$1.720\pm0.144$
	$\begin{array}{r} \text{Min} \\ \textbf{x} \pm \textbf{sd} \\ \hline 0.057 \pm 0.01 \\ \hline \textbf{nd} \\ \hline 0.569 \pm 0.052 \\ \hline 0.338 \pm 0.050 \\ \hline 1.604 \pm 0.152 \\ \hline 0.353 \pm 0.082 \\ \hline 124.9 \pm 6.8 \\ \hline 36.2 \pm 1.2 \\ \hline 57.2 \pm 1.4 \\ \hline 780.9 \pm 8.7 \\ \hline 39.9 \pm 1.0 \\ \hline 1.624 \pm 0.182 \\ \hline \textbf{nd} \\ \hline 0.002 \pm 0.001 \\ \hline 0.021 \pm 0.010 \\ \hline \end{array}$	MinMax $x \pm sd$ $x\pm sd$ $0.057\pm 0.01$ $0.210\pm 0.14$ nd $0.004\pm 0.001$ $0.569\pm 0.052$ $0.944\pm 0.103$ $0.338\pm 0.050$ $0.972\pm 0.151$ $1.604\pm 0.152$ $4.954\pm 0.286$ $0.353\pm 0.082$ $0.694\pm 0.156$ $124.9\pm 6.8$ $226.5\pm 10.1$ $36.2\pm 1.2$ $64.0\pm 2.1$ $57.2\pm 1.4$ $110.3\pm 2.8$ $780.9\pm 8.7$ $1156.3\pm 10.4$ $39.9\pm 1.0$ $88.1\pm 2.4$ $1.624\pm 0.182$ $4.923\pm 0.309$ nd $0.057\pm 0.014$ $0.002\pm 0.001$ $0.188\pm 0.028$ $0.021\pm 0.010$ $0.057\pm 0.015$

**Table 1.** Content of heavy metals, macroelenent and microelements (mg kg<sup>-1</sup>) in apple fruit

*Legend:* \*- µg.kg<sup>-1</sup>, nd- not detectable, x- average value(mg.kg<sup>-1</sup>) from 5 repetitions; sd - mean standard deviation

The average Fe content reaches up to  $2.669 \text{ mg.kg}^{-1}$  and Mn up to  $0.516 \text{ mg.kg}^{-1}$ . The distribution of elements in the studied apple varieties was specific for each element and follows the order: Red Del. Superchief> Pinova> Orion> Crimson crisp> Enterprise> Red Delicious> Gemini> Fujion, for Mn: Red Del. Superchief> Pinova> Red Delicious> Crimson crisp> Orion> Gemini> Fujion> Enterprise. Studies have shown that the Fe content of apples varies widely - 0.4 mg.kg<sup>-1</sup> in Canada (Rupasinghe & Clegg, 2007), 0.94 mg.kg<sup>-1</sup> in Spain (Gorinstein et al., 2001), 1.2 mg.kg<sup>-1</sup> in the USDA National Nutrient Database (USDA, 2009), 1.3 mg.kg<sup>-1</sup> in Hungary (Hegedus et al., 2008), 2.926 mg.kg<sup>-1</sup> in Romania (Prundeanu et al., 2020) and 40.89 mg.kg<sup>-1</sup> in Serbia (Mitic et al., 2013).

Mn content ranges from 0.228 to 0.895 mg.kg<sup>-1</sup> in Romania (Prundeanu et al., 2020), 0.3 mg.kg<sup>-1</sup> in Spain (Gorinstein et al., 2001), 0.307 mg.kg<sup>-1</sup> in Poland (Bednarek et al., 2007), 0.4 mg.kg<sup>-1</sup> in USDA National Nutrient Database (USDA, 2009), 0.527 mg.kg<sup>-1</sup> in

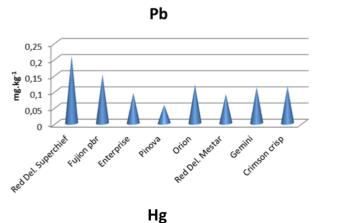
Serbia (Mitic et al., 2013), 0.9 mg.kg<sup>-1</sup> in Hungary (Hegedus et al., 2008)

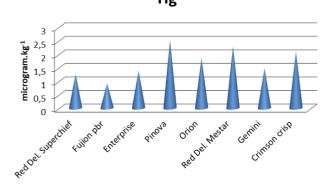
Studies have shown that apple fruits contain minerals such as K, Mg, Ca, Na and P and trace elements such as Zn, Mn, Cu and Fe (Jemaneh & Chandravanshi, 2021). However, the mineral content varies with cultivars, production technology and growing region (Sachini et al., 2020). Most of the mineral content in apples is low, including Fe, Mg, Mn, Zn and Cu.

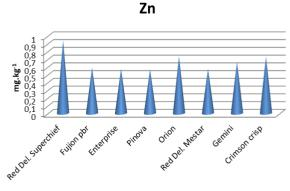
The content of macroelements in apple fruits decreased in the following order: K> P> Ca> Mg (Table 1) and significant varietal differences in apple fruit composition were observed (Fig. 1). The highest contents of Pb, Cd, Zn, Cu, Fe, Mn, P, Mg and K were found in Red Del. Superchief, Ca and Hg in Pinova, Cr and Ni in Orion, and B, Na and As in Gemini.

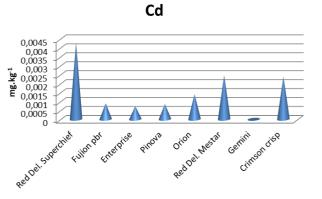
Potassium is the dominant element among the macroelements in the fruit (average K content - up to 1017.5 mg.kg<sup>-1</sup>), The order of K distribution was Red Del. Superchief > Fujion pbr > Red Delicious > Enterprise > Crimson crisp > Gemini > Pinova > Orion. Sachini et al. (2020) reported that K was predominant in apples from southern Brazil, followed by P and Mg, while Ca was in much smaller amount. The obtained in the current study results were similar since the content of P reached up to 162.4 mg.kg<sup>-1</sup>, Mg - up to 72.3 mg.kg<sup>-1</sup> and Ca - up to 47.6 mg.kg<sup>-1</sup>.

The distribution of nutrients in the studied apple varieties was specific for each element and can be presented in the following order: for P: Red Del. Superchief > Red Del. Mestar > Enterprise> Fujion pbr>Crimson crisp> Pinova> Orion > Gemini, for Ca: Pinova> Red Del. Superchief > Fujion > Crimson crisp> Enterprise> Gemini > Red Del. Mestar > Orion; for Mg: Red Del. Superchief> Red Del. Mestar> Enterprise> Pinova>Crimson crisp> Enterprise> Pinova>Crimson crisp> Enterprise> Gemini > Red Del. Superchief> Red Del. Mestar> Enterprise> Pinova>Crimson crisp> Fujion pbr> Orion; and for K: Red Del. Superchief> Fujion pbr> Red Del. Mestar> Enterprise> Crimson crisp> Fujion pbr> Red Del. Mestar> Enterprise> Crimson crisp> Gemini> Pinova> Orion.

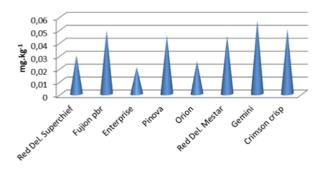




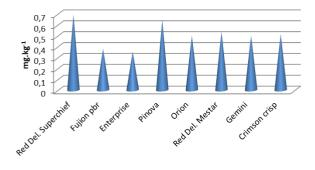


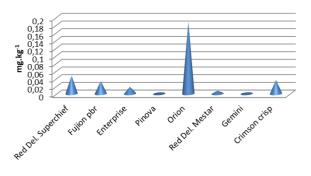






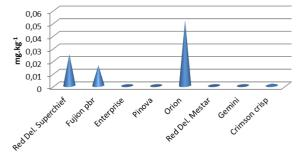






Ni





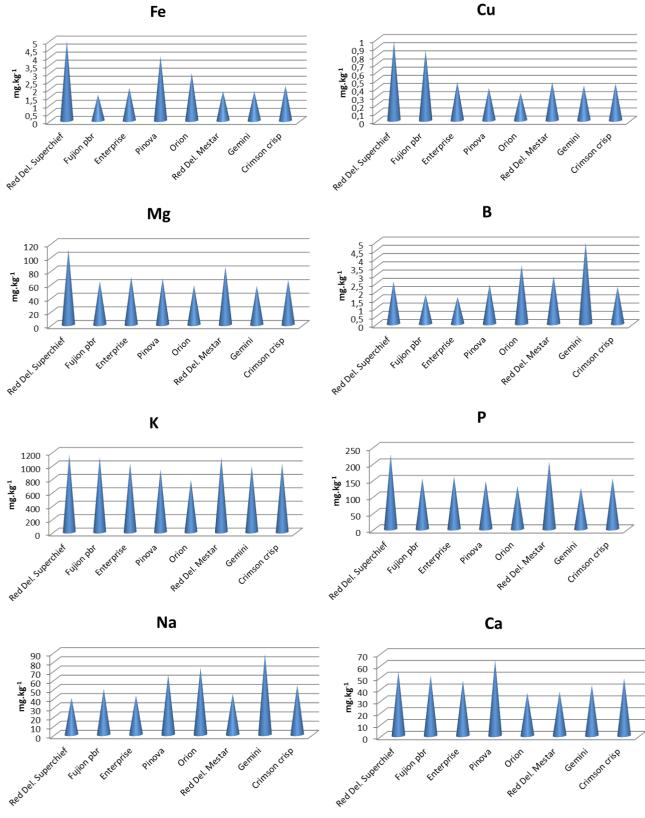


Fig. 1. Mean concentrations of heavy metals, macro- and microelements (mg.kg<sup>-1</sup>) in apple fruit

The obtained values for trace elements (Cu, Zn, Mn, and Fe) and macronutrients (Na, K, Mg, and P) were higher than those reported in the USDA National Nutrient Database (2009). The differences in the results obtained are probably due to differences in the apple cultivars, environmental and geographical factors (soil, climate, etc.).

Jemaneh & Chandravanshi (2021) found different mineral content in red and green apple varieties. Green apple fruits have higher Ca and Al content than the red apple fruits, while Ni content in the green apple fruits was lower than in the red apple fruits. The authors also reported that the analyzed red and green apples did not contain toxic metals such as Cd and Pb, which does not comply with the results in the current study.

The mineral content not only affects the health of the consumers but also the quality of the apple fruit. Ca and Fe are macronutrients that affect the quality of fruit in its fresh state (Campeanu et al., 2009). Calcium plays a critical role in the ripening and aging processes (Marcelle, 1995). Apple fruits with low Ca content are susceptible to pathological diseases and have low storage potential (Nour et al., 2010).

## CONCLUSION

There were significant varietal differences in the content of heavy metals, macroelements and microelements in the analyzed apple fruits. The highest contents of Pb, Cd, Zn, Cu, Fe, Mn, P, Mg and K were found in Red Del. Superchief, Ca and Hg in Pinova, Cr and Ni in Orion, and B, Na and As in Gemini. The content of Cd, Zn, As, Cr, and Ni in the fruit of all tested varieties was below the maximum permissible level. However, the Pb content of the fruit of the varieties Red Del. Superchief, Fujion pbr, Orion, Gemini and Crimson crisp exceeded the maximum permissible level (0.1 mg.kg<sup>-1</sup>). The Pb content of Enterprise, Pinova and Red Del. Mestar apples was low and did not exceed the maximum permissible level for heavy metals in food, thus these apple varieties can be included in the daily human diet without any restrictions.

# ACKNOWLEDGEMENTS

The authors acknowledge the financial support by the Bulgarian National Science Fund through the research project KP-06-IP-Kitai/2 Research on sustainable pest and disease management in apple orchards in Bulgaria and China based on precision ecological control methods".

#### REFERENCES

- Angelova, V. R., Tabakov, S. G., & Petrov, M. N (2020). Influence of rootstock cultivar combination on the content of heavy metals, micro and microelements in the fruits of plums. *Agricultural Sciences/Agrarni Nauki*, *12*(27), 128-133.
- Arnold, M., & Gramza-Michalowska, A. (2023). Recent Development on the Chemical Composition and Phenolic Extraction Methods of Apple (*Malus domestica*) A Review. Food and Bioprocess Technology, https://doi.org/10.1007/s11947-023-03208-9
- Bednarek, W., Tkaczyk, P., & Dresler, S. (2007). Contents of heavy metals as a criterion for apple quality assessment and soil properties. *Polish journal of soil science*, 40, 47-56, PL ISSN 0079-2985.
- Cadar, O., Simedru, D., Tănaselia, C., Miclean, M., Levei, Er., & Micu, O. (2014).
  Minor and major element levels in different varieties of apple grown in Cluj county, Romania. Studia UBB Ambientum, LIX, 1-2, 21-26.
- Campeanu, G., Neata, G., & Darjanschi, G. (2009). Chemical composition of the fruits of several apple cultivars growth

Agricultural University – Plovdiv 🎇 AGRICULTURAL SCIENCES Volume 16 Issue 43 2024

as biological crop. *Notulae Botanicae Horti Agrobotanici Cluj Napoca*, *37*(2),161-164.

- European Commission. (2023). Commission Regulation (EC) No 2023/915 of 29 December 2024 on maximum levels for certain contaminants in food. Official Journal of the European Union, L 123, 1-10.
- Gorinstein, S., Zachwieja, Z., Folta, M., Barton, H., Piotrowicz, J., Zemser, M., Weisz, M., Trakhtenberg, S., % Màrtín-Belloso, O. (2001). Comparative contents of dietary fiber, total phenolics, and minerals in persimmons and apples J. Agric. Food Chem., 49, 952-957.
- Hamurcu, M., Ozcanb, M. M., Dursuna, D., & Gezgin, S. (2010). Mineral and heavy metal levels of some fruits grown at the roadsides. *Food and Chemical Toxicology*, 48, 1767–1770
- Hegedus, A., Balogh, E., Engel, R., Sipos, B.Z., Papp, J., Blazovics, A., & Stefanovits-Banyai, E. (2008). Comparative nutrient element and antioxidant characterization of berry fruit species and cultivars grown in Hungary. *HortSci.*, 43,1711-1715.
- Imeri, R., Kullaj, E., Duhani, E., & Millaku, L. (2019). Concentrations of heavy metals of in apple fruits around the industerial area of Mitrovica, Kosovo. *Iraqi Journal of Agricultural Sciences*, 50(1), 256-266.
- Jemaneh, D., & Chandravanshi, B. S. (2021). Mineral contents of Ethiopian red and green apple fruits: A comparison with WHO / FAO standards. *Chemistry International*, 7(2), 112–122.
- Kabata-Pendias, A. (2010). Trace Elements in Soils and Plants, 4th ed.; CRC Press: Boca Raton, FL, USA.
- Krejpcio, Z., Sionkowski, S., & Bartela, J. (2005). Safety of Fresh Fruits and Juices Available on the Polish Market as Determined by Heavy Metal Residues. *Pol. J. Environ. Stud.*, 14(6), 877-881.

- Marcelle, R. D. (1995). Mineral nutrition and fruit quality. *Acta Horticulturae*, 383, 219-226.
- Mitic, S. S., Pavlovic, A.N., Tosic, S. B., Stojanovic, B.T., Mitic, M. N., & Stojkovic, M. B. (2013). Elemental Composition of various apple cultivars grown in Serbia. Asian Journal of Chemistry, 25(11), 6027-6032.
- Nour, V., Trandafir, I., & Ionica M. E. (2010). Compositional characteristics of fruits of several apple (Malus domestica Borkh.) cultivars, Notulae Botanicae *Horti Agrobotanici Cluj-Napoca*, 38(3), 228-233.
- Prundeanu, I. M., Chelariu, C., Balaban, S. I, & Iancu, O. G. (2020). Distribution and Behaviour of Some Trace Elements as a Function of Apple Varieties in Northeastern Romania. *International Journal of Environmental Research and Public Health*, 17(7), 2607.
- Rai, P. K., Lee, S. S., Zhang, M., Tsang, Y. F., & Kim, K. H. (2019). Heavy metals in food crops: health risks, fate, mechanisms, and management. *Environ. Int.*, 125, 365-385.
- Regulation №31 of 29 July 2004 of the Bulgarian Legislation for the Maximum Permissible Levels of Contaminants in Food. (Issued by the Minister of Health, Promulgated in the State Gazette, SG No. 88 of 8 October 2004, in Force Three days after 8 October 2004).
- Rupasinghe, H. P. V., & Clegg, S. (2007). Total antioxidant capacity, total phenolic, mineral element, and histamine concentrations in wines of different fruit sources. J. Food Comp. Anal., 20, 133-137.
- Sachini, R., Steffens, C. A., de Martin, M. S., Schveitzer, B., Fenili, C. L., & Petri, J. L. (2020). Mineral contents in the skin and flesh of fruits of apple cultivars. *Revista Brasileira De Fruticultura*, 42(2), 1–8.

Agricultural University – Plovdiv 🎇 AGRICULTURAL SCIENCES Volume 16 Issue 43 2024

- Tchounwou, P. B., Yedjou, C. G., Patlolla, A. K., & Sutton, D. J. (2012). Heavy metal toxicity and the environment. *Exp Suppl.*, 101,133-164.
- USDA. (2009). USDA National Nutrient Database for Standard Reference, Release 22.
- Waheed, S., Siddique, N., Rahman, A., Zaidi, J.H., & Ahmad, S. (2004). INAA for dietary assessment of essential and other trace elements in fourteen fruits harvested and consumed in Pakistan. J. Radioanal. Nucl. Chem., 260, 523-531.
- Wu, J., Gao, H., Zhao, L., Liao, X., Chen, F., Wang, Z., & Hu, X. (2007). Chemical compositional characterization of some apple cultivars. *Food Chem.*, 103, 88– 93.
- Zahoor, A., Jaffar, M., & Saqib, M. (2003). Elemental distribution in summer fruits of Pakistan. *Nutrition & Food Science*, *33*(5), 203-207. http://dx.doi.org/10.1108/00346650310 499712
- Zhen, H. (2008). Pollution characteristics of heavy metal in grains and fruits at both sides of Shenyang-Dalian expressway. *Journal of Meteorology and Environment*, 24, 1–5.